

CONTENTS

Why bricks?	4
How to choose a brick	6
How can we help?	8
PREMIUM COLLECTION	
	10
Dry Pressed	10
Dry Pressed Splits & Shapes	11
Dry Pressed Linear	12
Sandstocks	14
Sandstocks Splits	17
Altitude	18
Smooth	20
Metallic	22
Velour	24
Aspire [®]	26
CLASSIC COLLECTION	
CLASSIC COLLECTION	
Woodstock™	28
Woodstock™ Double Height	29
Impressions®	30
Impressions® Double Height	31
Hinterlands®	32
Horizon®	33
Naturals®	34
Lifestyle	36
PREMIUM FEATURE	
Vibrant	40
Academy	41
Urban Metal	42
Seascape	43
Cultured Stone®	44
Product Matrix	46
Brick Tips & Facts	50
Contacts	51





PGH Bricks & Pavers™ is one of Australia's largest clay brick manufacturers. It offers broadest range of bricks and pavers for residential, architectural and commercial applications on Australia's East coast.

PGH Bricks & Pavers™ is committed to service excellence and has manufacturing capabilities in South Australia, Victoria, New South Wales and Queensland.

PGH Bricks & Pavers[™] has a long history and deep expertise in brickmaking excellence. The name first came into existence in 1958 when the building companies established by Maxwell Porter and David Galbraith (incorporated in 1899 and 1949 respectively) merged with Hanson Consolidated industries.

PGH Bricks & Pavers™ was then part acquired by CSR in 1989, marking CSR's first foray into the brick industry. In May 2015, CSR and Boral formed a joint venture, Boral CSR Bricks Pty Ltd, which combined their brick operations along the east coast of Australia. This partnership

brought together the best of Boral and CSR's brick offering under the one brand of PGH Bricks & Pavers™. In November 2016, CSR acquired Boral's interest in the joint venture. PGH Bricks & Pavers[™] is now wholly owned by CSR.

CSR is one of Australia's oldest companies and today has revenues over \$2.0 billion and is part of the ASX100 with over 3,000 employees across Australia and New Zealand.

See www.csr.com.au for more information.

WHY BRICKS?



Solid Investment

Building with bricks equals fewer upfront costs and virtually no ongoing maintenance costs, as well as energy bill savings. When it's time to sell, brick rates well because it's trusted over newer cladding materials that haven't stood the test of time.



Energy Efficient

Brick insulates in a way most materials do not. By following good design principles and combining bricks with insulation, your home will keep warm in winter and cool in summer, so you'll love coming home.



Creative Colour & Choice

With our diverse range of sizes, shapes and textures, and over 180 colours, we have a brick to meet your needs. With smart design, blending of brick types and diverse bricklaying techniques, the options with bricks are truly endless.



Strong & Safe

Bricks are permanent. They're weather and age proof. Bricks don't get tired like other man made materials. They won't twist or warp, rot or decay, erode or dent. They are resistant to the extremes of the Australian climate and being non-combustible, they don't assist the spread of fire.



Low Maintenance

Bricks require virtually no upkeep or repairs, avoiding ongoing costs. Unlike other products, the colour is baked into the product so it lasts for a lifetime. Remember, render will need to be repainted over time, an important fact to consider when looking at the 'whole-of-life' cost of your home.



Sound Reduction

The density of brick makes for a quiet home, with dramatically reduced external sound, such as aircraft, road traffic and noisy neighbours. Brick can also reduce noise transfer within the home when used on internal walls.



*http://www.thinkbrick.com.au/system/uploads/files/121/original.pdf?1407728444

HOW TO CHOOSE A BRICK

Bricks are strong, durable and a popular choice for new home builders and renovators. However, with a broad range of great options available, choosing bricks may seem overwhelming!

Here are some tips to guide you through the process.


1. RESEARCH THE STYLE OF THE HOUSE

A brick's colour, shape, size and texture will influence the overall look and feel of your house, so make sure you choose a brick that suits the design of your home. It's worth getting ideas from the internet, display homes, websites, magazines and PGH Display Centre Colour Consultants. There are many options and combinations to choose from to achieve your design vision.

2. CONSIDER YOUR LOCATION

Bricks are graded to suit different environmental conditions. The location of your home will determine which grade you need. If you live near the coast or have high-saline soil, you should use an exposure (EXP)* grade brick, they have heightened resistance to salt attack.

General purpose (GP) grade bricks are suited to all other building types and locations.



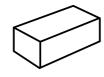
3. ACHIEVE THE DESIRED LOOK THROUGH COLOUR, TEXTURE & SIZE

Add character with texture

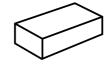
Brick texture can add character, charm and individuality to a home. Brick textures can vary from a smooth finish, which has a consistent surface appearance and straight edges, to torn textures with a dragged or ripped appearance across the face for a weathered look. You can even get glazed bricks that have a shiny ceramic tile look for feature walls or beautiful sandstock bricks that give your home an authentic raw beauty that no other material can achieve.

Create visual interest with size

Bricks are available in a range of dimensions. Decisions about size may depend on a range of factors, from the proportions of the house to the purpose of the bricks. Bricks are often used for decorative applications, such as features walls, window sills and fire places. Different sizes and shapes can be combined to create visual interest and depth.



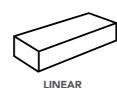
STANDARD BRICK 230MM LONG X 110MM WIDE X 76MM HIGH



230MM LONG X 110MM WIDE X 50MM HIGH



DOUBLE HEIGHT 230MM LONG X 110MM WIDE X 162MM HIGH



290MM LONG X 90MM WIDE X 50MM HIGH





Don't forget the details

When it comes to mortar (what binds bricks together) you need to consider the colour and finish, as both will have a striking impact on the look of your bricks.

An off-white mortar between darker coloured bricks will add contrast and highlight the shape of each brick. Whereas matching mortar to brick will soften the brickwork.

Common Mortar Colours:

• Natural or grey • White or off white • Cream or buff

With the mortar joint finish, you can choose raked, ironed, flush or struck, depending on whether you want to hero or soften the brick work. For instance, a Raked Joint will create shadowing for contrast and interest. A Flush Joint will minimise shadow and create a flat look. Be mindful, mortar colours can vary depending on the sand and/or cement source.



Joint






Struck

Flush Joint

Laying it all together: Bond Pattern

A bond is the pattern in which bricks are laid. The most common bond is Stretcher Bond which consists of courses of full bricks where every course is offset half a brick from the course below. Stacked and Flemish are also popular and achieve an alternative look.



Stretcher Bond



Stacked Bond



Flemish Bond

HOW CAN WE HELP?

We know that building and renovating can be a confusing and stressful experience. We want to ensure your experience is an enjoyable one, so we've provided a range of tools to help you along the journey.



THE PGH™ WEBSITE - YOUR ONE STOP SHOP FOR INFORMATION **AND INSPIRATION**

The PGHTM website aims to educate, inspire and inform. Learn why bricks are a brilliant building material, get information on brick trends, be inspired by our photo gallery and see our extensive collection.

Visit our website pghbricks.com.au

VISUALISE YOUR DREAM SCHEME WITH **COLOURTOUCH**

Log onto colourtouch.com.au today to

ColourTouch enables you to mix and match PGH™ bricks and pavers with roof tiles and trims to create a conceptual exterior of your dream home. It's a great place to start when visualising what colours and textures work well together. Use our predefined colour schemes or create





SEEING IS BELIEVING AT

exterior scheme easier.

your family and friends.

PGH™ SELECTION CENTRES

When you visit our Selection Centres, one of

our Colour Consultants will be able to assist you

through your brick selection process. Given your facade is made up of 60%, bricks, 30% roof and

10% gutter, we want to ensure you achieve the

look you're after. We even have specially designed selection tools to make the selection of your whole

There is nothing like seeing colours and textures in real life. We have an array of bricks and pavers on display in our centres. When you've decided on your preferred brick, samples are available to show

TECHNICAL KNOW HOW

Need some more technical help?

Simply call 13 15 79 and we can direct you to any number of experts within PGHTM.

Our team have literally hundreds of years of collective brick experience, so no matter the question, we will have someone to assist.

PGH™ Bricks 9 Queensland

DRY PRESSED

Dry Pressed bricks are for those that appreciate the craftsmanship of traditional bricks. It's the unique way our Dry Pressed bricks are made that makes these premium bricks so special.

Dry clay is pressed into individual moulds under high compression to create solid bricks with sharp, clean edges. Firing in boutique batch kilns enables us to make a wide variety of crisp colours from deep dark blues to light creams. These bricks can be used to create modern showpieces in residential or commercial properties, or to match existing brickwork.












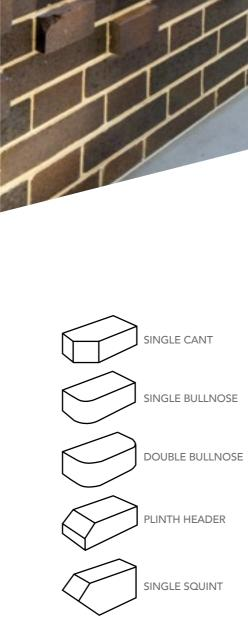














DRY PRESSED SPLITS & SHAPES

We offer Dry Pressed bricks in 50mm splits delivering a very distinguished look, as well as numerous shapes which are popular for multiple projects like archways, fireplaces, window frames and bond patterns.

For Splits and Shapes - minimum order quantities and lead times apply. To view visit our website pghbricks.com.au



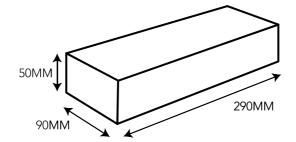


Dry Pressed bricks consist of one stretcher face and one header fit for purpose.

DRY PRESSED LINEAR

Introducing the new PGH $^{\text{TM}}$ Dry Pressed Linear brick range! This modular brick is a longer slimmer brick in a 290 x 90 x 50mm size. These bricks come in the full range of dry pressed colours and provide a unique look to a building.

Dry Pressed Linear bricks are made to order, contact PGH^{TM} for more details.











Dry Pressed bricks consist of one stretcher face and one header fit for purpose.














MEGALONG VALLEY GREY EXP



BALMERINO BLEND




SANDSTOCKS



the traditional method of brick making. Only a handful of companies still make these 'Convict Bricks'.

Incredibly wet clay is dropped into large sawdust lined moulds to produce solid bricks with very individual rough and irregular textures and shapes, giving them their hand-made character and beautiful appearance. Fired in intermittent batch kilns, we can alternate the temperature to produce a variety of colours and tones, reminiscent of the very old down draught wood or coal fired kilns.

PGH™ Sandstock bricks are timeless in their look and feel and deliver a statement of tradition and authenticity. They are suitable across a variety of building designs, ranging from contemporary prestige homes to projects requiring an authentic colonial period look.





























Flashing (dark markings) is a common feature with this collection. The dimensional category for Sandstocks is DWO, which has no size tolerance. This means a Sandstock can vary in size, which is different from a standard category brick size tolerance that falls under DW1 or DW2.



SANDSTOCKS CONT.

PREMIUM COLLECTION



CADMAN









Flashing (dark markings) is a common feature with this collection. The dimensional category for Sandstocks is DW0, which has no size tolerance. This means a Sandstock can vary in size, which is different from a standard category brick size tolerance that falls under DW1 or DW2. For more details visit pghbricks.com.au



For splits – minimum quantities and lead times apply.



These versatile 50mm bricks can be used on the interior or exterior of a building. A popular choice for American and European inspired designs, the narrow

Sandstock shapes are also available for more design options. Minimum order quantities and lead time apply. Visit our website to view more pghbricks.com.au





profile creates a distinguished look.



PGH™ Bricks 16 Queensland



ALTITUDE

A semi glazed premium range with strong base colours and sharp edges in a stunning range of colours.
































EXP TERRACOTTA



PGH™ Bricks 20 Queensland PGH™ Bricks 21 Queensland



METALLIC

With a reflective metallic sheen, this range offers a very stylish finish.




















VELOUR

With a modern colour palette, a defined square edge and a deep colour, these bricks can be used in almost any application requiring strong, long lasting brickwork. When light hits the velour surface it creates wonderful depth variations.





$\mathsf{ASPIRE}^{^{\texttt{\$}}}$

With shades of grey in abundance and a lightly sanded surface, this range provides a very contemporary colour palette and finish. These bricks are a great upgrade statement for any coastal home.














CLASSIC COLLECTION

$\mathsf{WOODSTOCK}^{^\mathsf{TM}}$

The ever-popular Woodstock $^{\!\scriptscriptstyle\mathsf{TM}}$ range has a great rustic look and feel. These durable, light-toned bricks are ideal for regional and country homesteads due to the unique way in which they are moulded. With three core products and four blends, there is a great range to choose from.















This range matches the standard Woodstock™ colour palette but being double height (DH), they create a very different look.






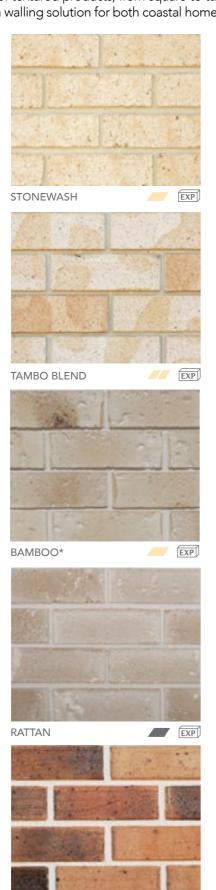
Flashing (dark markings) can feature within this collection.

Flashing (dark markings) can feature within this collection.

IMPRESSIONS®

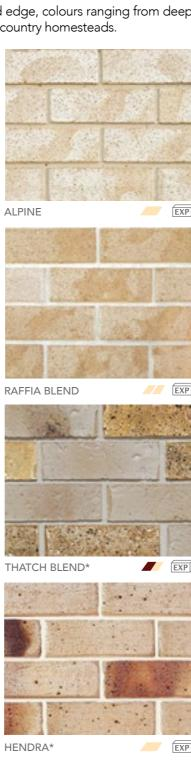
The Impressions® range offers a full suite of textured products; from square to tumbled edge, colours ranging from deep browns to light whites. These bricks offer a walling solution for both coastal homes and country homesteads.





ASCOT*

EXP



*Flashing (dark markings) is a common feature with this collection. The volume and intensity may vary from run to run.



IMPRESSIONS® DOUBLE HEIGHT

The Impressions® Double Height (DH) range is the perfect complementary product to the standard range of Impressions bricks. Being double in height, they create a very different look.





*Flashing (dark markings) is a common feature with this collection. The volume and intensity may vary from run to run.

HINTERLANDS®

HORIZON®

This range is a popular choice with on-trend colours.

The Hinterlands[®] are a traditional range of rough textured velours with an array of colours. From earthy reds to deep creams to rich blends, these bricks are a great way to connect the design of yesteryear with modern day homes and are perfect for the modern homestead or project home.



















NATURALS®

This range of surface coloured bricks would have to be one of the most popular on the east coast. Naturals® offer a strong range of colours, from whites to dark charcoal greys. This palette of bricks has something for everyone.



























These bricks are a long-term favourite; both affordable and simple. Designed to be a uniquely Queensland brick, these surface coloured bricks have a rolled texture and softened edges creating a traditional look.











*Flashing (dark markings) is a common feature with this collection. The volume and intensity may vary from run to run. The image above shows low levels of flashing.



VIBRANT

ACADEMY

This range offers a bold colour palette of glazed bricks with striking reds, yellows, greens and much more. These bricks have an excess of personality, and can be used both indoors and outdoors. When used indoors these bricks can be laid on a thin mortar bed to achieve the look of tiles with the benefits of brick.


They make an impressive statement and are perfect for high-end architectural projects and feature walls, or even kitchen splash backs.


Also available in linear, 50mm splits and shapes.

The Academy range offers a strong dark palette of glazed bricks with dark blues and true blacks. These bricks have the unique timeless feel of tiles, and can be used both indoors and outdoors.

Also available in linear, 50mm splits and shapes.


































URBAN METAL

These bricks are truly unique in Australia. They offer a cutting edge metallic tone and reflection.

Also available in linear, 50mm splits and shapes.














Glazed bricks are glazed on one stretcher face only. Single and double headers are available separately and need to be specified per project. Glazed shapes are available for more design possibilities. To view, visit our website pghbricks.com.au. Minimum order quantities and lead times may apply. It is recommended that round-ironed mortar joints be used when laying glazed bricks to protect the brick edges. Splits are made to order. We recommend hand cleaning for this range.

SEASCAPE

With soft and cool tones of blue, grey, white and brown, this range offers a unique colour palette.

Also available in linear, 50mm splits and shapes.



EXP SEA SALT



PUMICE EXP





DUSK





Cultured Stone® by Boral®

Cultured Stone cladding comes in a wide variety of shapes, colours, sizes and textures to satisfy the most exacting tastes. Each texture is cast in the mould of a natural stone, and meticulously hand coloured to give it a visual authenticity that can't be matched. Whether a project is interior or exterior, commercial or residential, there's a Cultured Stone cladding solution perfect for the job.



COUNTRY LEDGESTONE

The extensive palette of installer-friendly Country Ledgestone stone cladding differentiates one ledgestone from anothe It also provides a more subtle blend of colour. For a bolder, more random look, pair with Dressed Fieldstone stone cladding in matching or complementary colours. Shown: Wolf Creek Country Ledgestone



DRESSED FIELDSTONE

The rugged look of Dressed Fieldstone stone cladding complements any natural environment. Its rich texture and range of colour enhance a multitude of architectural

Shown: Aspen Dressed Fieldstone



PROFIT™ ALPINE LEDGESTONE

Pro-Fit™ Alpine Ledgestone stone cladding provides a rustic outdoor look that's easy to install. This precise, rugged ledgestone texture provides colour and shadow creation for a variety of design opportunities. Shown: Black Mountain Pro-Fit™ Alpine Ledgestone



SOUTHERN LEDGESTONE

Southern Ledgestone stone cladding offers a rugged and informal appeal with its rough texture and deliberate irregularity. Tight-fitted or mortared, Southern Ledgestone can be used to achieve a number of unique looks.

Shown: Aspen Southern Ledgestone



PROFIT™ LEDGESTONE

Pro-Fit™ Ledgestone stone cladding is a practical way to achieve a custom look. Small-scale, low-relief stone claddings are meticulously bundled together to form modular components of equal heights. The component pieces feature a patented interlocking mortar groove for a secure adhesion without grouted joints. Shown: Shale Pro-Fit™ Ledgestone



COBBLEFIELD™

The distinctive look of Cobblefield™ stone cladding is at home in residential

Shown: Texas Cream Cobblefield



CORAL STONE

The delicate fossil patterns and unique surface characteristics of Coral Stone cladding complement contemporary architecture and design beautifully. It can be installed as a random ashlar or in a repeating pattern

Shown: Fossil Reef Coral Stone

Many other products and colours are available. To request a copy of the Cultured Stone brochure or a copy of the Technical Information Guide for installation guidelines, please call 13 15 79 or download one at pghbricks.com.au

50 year limited warranty. Please refer to the full warranty available at the time of supply.

PRODUCT MATRIX

PREMIUM COLLECTION

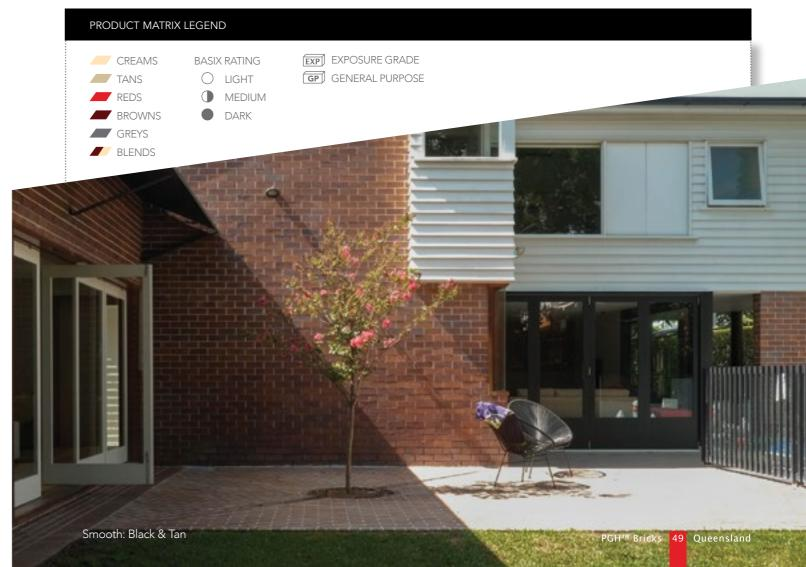
RANGE	PRODUCT NAME	COLOUR	BASIX RATING	EXPOSURE GRADE	PAGE
DRY PRESSED	Wolverton Cream		•	EXP	10
	Hawkesbury Bronze		0	EXP	10
	Livingston Gold		0	EXP	10
	McGarvie Red		0	EXP	10
	Macarthur Mix		0	EXP	10
	Belgenny Brown		•	EXP	10
	Gledswood Blend		•	EXP	10
	Mowbray Blue		•	EXP	10
	Megalong Valley Grey		0	EXP	10
	Balmerino Blend		0	EXP	10
DRY PRESSED SPLITS &	Gledswood Blend		0	EXP	11
SHAPES	Mowbray Blue		•	EXP	11
DRY PRESSED	Wolverton Cream		0	EXP	13
LINEAR	Hawkesbury Bronze		0	EXP	13
	Livingston Gold		•	EXP	13
	McGarvie Red		0	EXP	13
	Macarthur Mix		•	EXP	13
	Belgenny Brown		•	EXP	13
	Gledswood Blend		0	EXP	13
	Mowbray Blue		0	EXP	13
	Megalong Valley Grey		0	EXP	13
	Balmerino Blend		0	EXP	13
SANDSTOCKS	Van Gogh		0	EXP	15
	Balmoral		0	EXP	15
	Northbridge		0	EXP	15
	Castlemaine		0	EXP	15
	Greenway		•	EXP	15
	Jackson		0	EXP	15
	Mitchell Blend This blend comprises 50% Cadman / 50% Endeavour		0	EXP	15
	Homestead Blend This blend comprises 33% Cadman / 33% Blackett / 33% Endeavour		0	EXP	15
	Lawson Blend This blend comprises 75% Cadman / 25% Blackett		0	EXP	15
	Cremorne		0	EXP	15
	Endeavour		0	EXP	15
	Blackett		0	EXP	15
	Cadman		0	EXP	16
	Chisholm		0	EXP	16
	Balmain		0	EXP	16
	Wiseman		•	EXP	16
	Blackburn		•	EXP	16
SANDSTOCKS SPLITS	Van Gogh		0	EXP	17
	Chisholm		•	EXP	17
	Cremorne		0	EXP	17
	Northbridge		0	EXP	17
	Greenway		•	EXP	17

RANGE	PRODUCT NAME	COLOUR	BASIX RATING	EXPOSURE GRADE	PAGE
ALTITUDE	Olympus		•	EXP	19
	Everest		•	EXP	19
	Apollo		•	EXP	19
SMOOTH	Harvest Cream		0	EXP	20
	Cream		•	GP	20
	Pearl Grey		0	GP	20
	June		0	GP	20
	Volcanic		•	EXP	20
	Mineral		0	GP	20
	Terracotta		0	EXP	20
	Red		0	EXP	20
	Rustic Harvest Cream		•	EXP	21
	Copper Glow		•	EXP	21
	Black & Tan		•	EXP	21
	Brown		•	EXP	21
	Choc Tan		•	EXP	21
METALLIC	Electrum		1	EXP	23
	Bronze		•	EXP	23
	Nickel Flash		•	EXP	23
	Platinum		•	EXP	23
	Blue Metal Flash		•	EXP	23
	Pewter		•	EXP	23
	Cobalt		•	EXP	23
	Blue Rio		•	EXP	23
	Raven		•	EXP	23
VELOUR	Crevole		0	EXP	24
	Cream		•	GP	24
	Pearl Grey		•	GP	24
	Mineral		•	GP	24
	Volcanic		0	EXP	24
	Terracotta		0	EXP	24
	Red		0	EXP	25
	Brown		0	EXP	25
	Choc Tan		0	EXP	25
ASPIRE [®]	lvory		0	EXP	27
	Ash		0	EXP	27
	Alloy		0	EXP	27
	Tungsten		0	EXP	27
	Slate		0	EXP	27

PGH™ Bricks 46 Queensland PGH™ Bricks 47 Queensland

RANGE	PRODUCT NAME	COLOUR	BASIX RATING	EXPOSURE GRADE	PAGE
WOODSTOCK™	Winter Gold		•	EXP	28
	Sandstone Gold		0	EXP	28
	Rywood Blend This blend comprises 85% Winter Gold / 15% Sandstone Gold		0	EXP	28
	Highland Blend This blend comprises 85% Sandstone Gold / 15% Winter Gold		•	EXP	28
WOODSTOCK™ DOUBLE	Winter Gold		0	EXP	29
HEIGHT	Sandstone Gold		0	EXP	29
	Rywood Blend This blend comprises 85% Winter Gold / 15% Sandstone Gold		0	EXP	29
	Highland Blend This blend comprises 85% Sandstone Gold / 15% Winter Gold		0	EXP	29
IMPRESSIONS®	Bianca		0	EXP	30
	Stonewash		0	EXP	30
	Alpine		0	EXP	30
	Sorrell		0	EXP	30
	Tambo Blend This blend comprises 85% Alpine / 15% Sorrell		0	EXP	30
	Raffia Blend This blend comprises 85% Sorrell / 15% Alpine		•	EXP	30
	Rice		0	EXP	30
	Bamboo		0	EXP	30
	Thatch Blend This blend comprises 50% Wicker / 50% Bamboo		•	EXP	30
	Wicker		•	EXP	30
	Rattan		•	EXP	30
	Hendra		0	EXP	30
	Grange Blend This blend comprises 50% Ascot / 50% Hendra		0	EXP	30
	Ascot		0	EXP	30
IMPRESSIONS® DOUBLE	Bianca		0	EXP	31
HEIGHT	Stonewash		0	EXP	31
IMPRESSIONS® DOUBLE HEIGHT	Alpine		0	EXP	31
	Perisher		0	EXP	31
	Hotham		0	EXP	31
	Moon Dust		0	EXP	31
HINTERLANDS®	Thredbo		0	EXP	32
	Windorah		0	EXP	32
	Uluru		0	EXP	32
	St George		0	EXP	32
	Outback Blend This blend comprises 83% Windorah / 17% St George		•	EXP	32
HORIZON®	Emerald		•	EXP	33
	Hamilton		1	EXP	33
	Mitchell		0	EXP	33
NATURALS®	Frost		0	EXP	34
	Desert Sands		0	EXP	34
	Sand Dune		0	EXP	34
	Stone Beige		0	EXP	34
	Moon Dust		0	EXP	34
	Savannah		0	EXP	34
	Woodchip		•	EXP	34
	Grey Stone		0	EXP	34
	Breaking Dawn		•	EXP	34
	Eclipse			EXP	34

RANGE	PRODUCT NAME	COLOUR	BASIX RATING	EXPOSURE GRADE	PAGE
LIFESTYLE	Girraween		•	EXP	36
	Perisher		0	EXP	36
	Springbrook		0	EXP	36
	Hotham		0	EXP	37
	Bathurst		0	EXP	37
VIBRANT	Fizz		0	EXP	40
(Linear, Standard & Splits)	Tango		•	EXP	40
	Paris		•	EXP	40
	Cosmic		•	EXP	40
	Watermelon			EXP	40
	Wasabi		•	EXP	40
	Rhapsody		•	EXP	40
ACADEMY	Quantum		•	EXP	41
(Linear, Standard & Splits)	Alumni			EXP	41
	Oscar		•	EXP	41
	Nobel			EXP	41
	Julliard		•	EXP	41
URBAN METALS	Copper Lustre			EXP	42
(Linear, Standard & Splits)	Bronze Sheen			EXP	42
	Silver Spark			EXP	42
	Zinc Shimmer		•	EXP	42
SEASCAPE	Sea Salt		0	EXP	43
(Linear, Standard & Splits)	Pumice		0	EXP	43
	Lagoon		0	EXP	43
	Dusk		•	EXP	43



BRICK TIPS & FACTS

Natural Variation

PGH™ bricks are made from natural clays, fired at extreme temperatures creating products of enduring colour and character. The natural variation in both clay and firing process means textures, composition, size and colour including the appearance of flashing, will vary from batch to batch. Often the the character created by this variability is the very reason bricks are desirable.

Blending and Cleaning

BLENDING

It is essential that all bricks be carefully blended from at least three or four different packs/pallets at the time of laying to provide a consistent colour and texture. Your bricklayer is responsible for ensuring an even colour distribution.

BRICK CLEANING

Brick cleaning is a specialist trade and should only be undertaken by a professional. The chemicals and high water pressures used can easily damage the product, if not done correctly. Different brick textures and colours often have different cleaning considerations. Dry brushing bricks periodically to remove residual mortar is an effective way to reduce the amount of effort required to clean bricks. Bricks should be cleaned within 2 to 14 days of laying.

BRICK CLEANING GUIDES ARE AVAILABLE:

pghbricks.com.au thinkbrick.com.au

Alternatively, please contact PGH™ on 13 15 79 or Think Brick Technical Hotline on 1300 667 617.

Brick Durability

SALT ATTACK RESISTANCE

Bricks are commonly classified into two categories for Salt Attack Resistance:

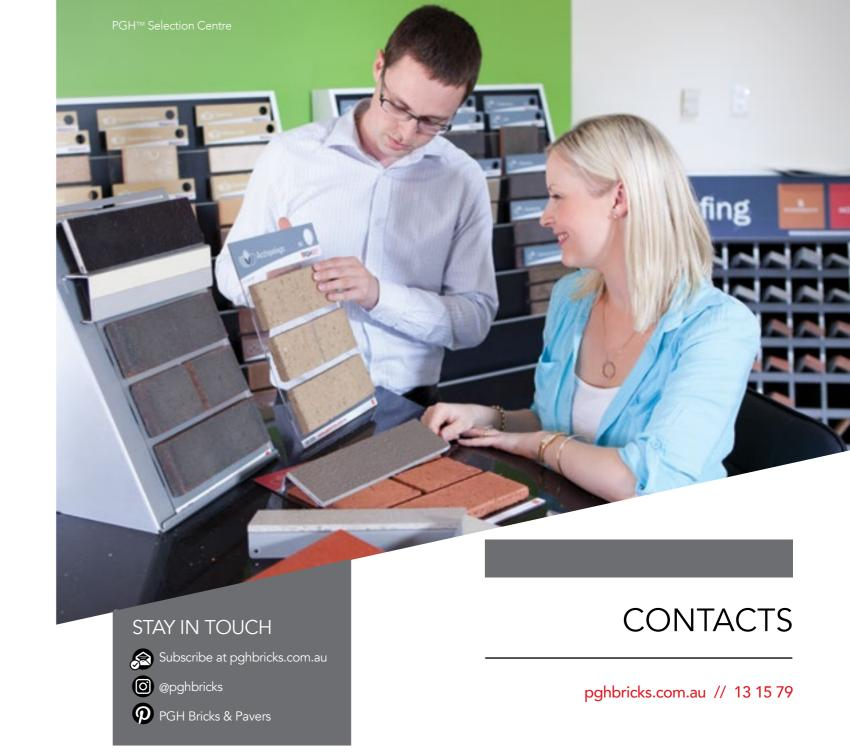
- 1. Exposure Grade (EXP) the product is suitable for a severe marine or saline environment. Exposure Grade bricks are less susceptible to salt attack. A severe marine environment is defined as: up to 1km from a surf coast or up to 100m from a non-surf coast.
- 2. General Purpose (GP) the product is suitable for general environmental conditions. These bricks should not be directly exposed to saline environments. For more information, visit thinkbrick.com.au

SOLAR ABSORPTANCE RATING (BASIX RATING)

When designing energy efficient buildings, the architects and consulting engineers need to be able to calculate the heat loss or gain of materials used to construct the buildings. This is why building materials are categorised into 3 categories: Light (L), Medium (M) and Dark (D). Light coloured being a low solar absorptance and Dark coloured being a higher solar absorptance.

Disclaimer: Clay bricks are made from naturally occurring minerals. Variations in colour, texture, and size are natural characteristics of clay products and production variations can occur from batch to batch. Colours shown are indicative only and should not be used for final selection. In assessing colour in the finished product, bricks should be viewed at a distance of 4-6 metres. Products ordered should be chosen from actual samples current at the time of order and are subject to availability. Whilst every effort is made to provide samples, brochures and displays consistent with products delivered to site, they should be viewed as a guide only. Customers should ensure that all delivered products are acceptable, and any concerns about products are notified to PGH Bricks & Pavers™ prior to laying. All warranty claims against product must be made prior to the product being laid. Efflorescence may sometimes appear on bricks. It's a white, salty powder usually from salts in cement and mortar. Fortunately, the powder is completely harmless and will usually weather away with time. You can brush it off, although it may return if the salt and moisture source is still active. WARNING: Bricks contain crystalline silica. Cutting or grinding these products creates dust, which may be hazardous and should not be inhaled. Please ensure that when cutting or grinding, an approved mask (respirator) is worn. Cultured Stone Disclaimer: Shade variations can occur from batch to batch. Colours shown are indicative only and should not be used for final selection. © Copyright Boral Masonry Limited – all rights reserved 2016. Boral, the Boral logo, boral.com.au, Build something great, are trademarks or registered trademarks of Boral Limited or Boral Masonry Limited in Australia, other countries or both. Cultured Stone® is a trademark or registered trademark of Boral Stone Products LLC.

Warranty: The brick colours shown in this brochure are an indication only and may be different from the actual product. It is a good idea to confirm the availability and view the latest batch colours at one of our Selection Centres before making your decision, and always check the delivered packs as soon as possible. All warranty claims must be made prior to the product being laid. Transport & Delivery: To ensure the safe and timely arrival of your bricks, there are a number of considerations that must be made. Bricks may have been transported several times prior to them arriving on site. During this handling, chipping may occur. This will not affect the performance of the brick. If there is an issue, please contact PGH Bricks & PaversTM to organise a site meeting prior to laying. For specific details, please contact our Customer Service Centre on 13 15 79. Terms of Sale: PGH Bricks & PaversTM is unable to accept liability for costs incurred as a result of failure or delay in delivery of the product. For a complete copy of our Terms of Sale, please contact a PGH™ Selection Centre for terms and conditions.



PGH™ SELECTION CENTRES

Selecting PGH™ bricks has never been easier. At our large network of Selection Centres we offer many services such as colour scheming, product selection and technical advice. Make an appointment today.

PGH™ BRICKS WARANA SELECTION CENTRE 21 Production Ave Warana 4575 07 5493 1211

PGH™ BRICKS OXLEY SELECTION CENTRE Gate 1, Kimberley St Oxley 4075 07 3710 3600

PGH™ BRICKS ASHMORE SELECTION CENTRE Corner Ashmore Rd & Nerang Southport Rd Ashmore 4214 07 5597 4357

PGH™ BRICKS MORAYFIELD SELECTION CENTRE 286 Oakey Flat Rd Morayfield 4506 07 5428 8600

If you are unable to visit one of our Selection Centres, visit our website to find a distributor near you, pghbricks.com.au or call us for details on 13 15 79.

PGH™ Bricks 50 Queensland PGH™ Bricks 51 Queensland



