

CONTENTS

Why bricks?	4
How to choose a brick	6
How can we help?	8
PREMIUM COLLECTION	
Dry Pressed	10
Dry Pressed Splits & Shapes	11
Dry Pressed Linear	12
Sandstocks	14
Sandstocks Splits	17
Altitude	18
Metallic	20
Smooth	22
Velour	23
Nuvo	24
Connoisseur	24
Aspire [®]	25
Elan®	26
Estate [®]	27
CLASSIC COLLECTION	
0 :	2.0
Originals	28
Horizon [®]	30
PREMIUM FEATURE	
Vilenant	2.4
Vibrant	34
Academy	35
Urban Metal	36
Seascape Store®	
Cultured Stone®	38
Product Matrix	40
Brick Tips & Facts	42
Contacts	43

Cover images: Top - Nuvo: Domino Bottom left - Smooth: Pearl Grey Bottom right - Dry Pressed: Mowbray Blue



PGHBRICKS&™

PGH Bricks & Pavers[™] is one of Australia's largest clay brick manufacturers. It offers broadest range of bricks and pavers for residential, architectural and commercial applications on Australia's East coast.

PGH Bricks & Pavers[™] is committed to service excellence and has manufacturing capabilities in South Australia, Victoria, New South Wales and Queensland.

PGH Bricks & Pavers[™] has a long history and deep expertise in brickmaking excellence. The name first came into existence in 1958 when the building companies established by Maxwell Porter and David Galbraith (incorporated in 1899 and 1949 respectively) merged with Hanson Consolidated industries.

PGH Bricks & Pavers™ was then part acquired by CSR in 1989, marking CSR's first foray into the brick industry. In May 2015, CSR and Boral formed a joint venture, Boral CSR Bricks Pty Ltd, which combined their brick operations along the east coast of Australia. This partnership brought together the best of Boral and CSR's brick offering under the one brand of PGH Bricks & Pavers™. In November 2016, CSR acquired Boral's interest in the joint venture. PGH Bricks & Pavers™ is now wholly owned by CSR.

CSR is one of Australia's oldest companies and today has revenues over \$2.0 billion and is part of the ASX100 with over 3,000 employees across Australia and New Zealand.

PGH™ Bricks 3 Victoria

See www.csr.com.au for more information.

WHY BRICKS?



Solid Investment

Building with bricks equals fewer upfront costs and virtually no ongoing maintenance costs, as well as energy bill savings. When it's time to sell, brick rates well because it's trusted over newer cladding materials that haven't stood the test



Energy Efficient

Brick insulates in a way most materials do not. By following good design principles and combining bricks with insulation, your home will keep warm in winter and cool in summer, so you'll love coming home.



Creative Colour & Choice

With our diverse range of sizes, shapes and textures, and over 100 colours, we have a brick to meet your needs. With smart design, blending of brick types and diverse bricklaying techniques, the options with bricks are truly endless.



Strong & Safe

Bricks are permanent. They're weather and age proof. Bricks don't get tired like manmade materials. They won't twist or warp, rot or decay, erode or dent. They are resistant to the extremes of the Australian climate and being non-combustible, they don't assist the spread of fire.



Low Maintenance

Bricks require virtually no upkeep or repairs, avoiding ongoing costs. Unlike other products, the colour is baked into the product so it lasts for a lifetime. Remember, render will need to be repainted over time, an important fact to consider when looking at the 'whole-of-life' cost of your home.



Sound Reduction

The density of brick makes for a quiet home, with dramatically reduced external sound, such as aircraft, road traffic and noisy neighbours. Brick can also reduce noise transfer within the home when used on internal walls.



PGH™ Bricks 4 Victoria

HOW TO CHOOSE A BRICK

Bricks are strong, durable and a popular choice for new home builders and renovators. However, with a broad range of great options available, choosing bricks may seem overwhelming!

Here are some tips to guide you through the process.


1. RESEARCH THE STYLE OF THE HOUSE

A brick's colour, shape, size and texture will influence the overall look and feel of your house, so make sure you choose a brick that suits the design of your home. It's worth gathering ideas from the internet, display homes, websites and magazines and PGHTM Selection Centre Colour Consultants. When renovating, consider how new bricks will appear alongside existing materials. There are many options and combinations to choose from to achieve your design vision.

2. CONSIDER YOUR LOCATION

Bricks are graded to suit different environmental conditions. The location of your home will determine which grade you need. If you live near the coast or have high-saline soil, you may benefit from exposure grade bricks (EXP)*, they have heightened resistance to salt attack.

General purpose (GP) grade bricks are suited to all other building types and locations.



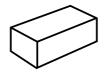
3. ACHIEVE THE DESIRED LOOK THROUGH COLOUR, TEXTURE & SIZE

Add character with texture

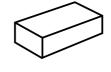
Brick texture can add character, charm and individuality to a home. Brick textures can vary, from a smooth finish, which has a consistent surface appearance and straight edges, to torn textures with a dragged or ripped appearance across the face for a weathered look. You can even get glazed bricks that have a shiny ceramic tile look for feature walls or beautiful sandstock bricks that give your home an authentic raw beauty that no other material can achieve.

Create visual interest with size

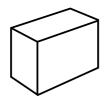
Bricks are available in a range of dimensions. Decisions about size may depend on a range of factors, from the proportions of the house to the purpose of the bricks. Bricks are often used for decorative applications, such as features walls, window sills and fire places. Different sizes and shapes can be combined to create visual interest and depth.



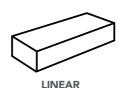
STANDARD BRICK 230MM LONG X 110MM WIDE X 76MM HIGH



230MM LONG X 110MM WIDE X 50MM HIGH



DOUBLE HEIGHT 230MM LONG X 110MM WIDE X 162MM HIGH



290MM LONG X 90MM WIDE X 50MM HIGH





Don't forget the details

When it comes to mortar (what binds bricks together) you need to consider the colour and finish, as both will have a striking impact on the look of your bricks.

An off-white mortar between darker coloured bricks will add contrast and highlight the shape of each brick. Whereas matching mortar to brick will soften the brickwork. Be mindful, mortar colours can vary depending on the sand and/or cement source.

Common Mortar Colours:

• Natural or grey • White or off white • Cream or buff

With the mortar joint finish, you can choose raked, ironed, flush or struck, depending on whether you want to hero or soften the brick work. For instance, a Raked Joint will create shadowing for contrast and interest. A Flush Joint will minimise shadow and create a flat look.



Raked

Joint



Ironed/Rolled

Joint



Flush

Joint




Struck Joint

Laying it all together: Bond Pattern

A bond is the pattern in which bricks are laid. The most common bond is Stretcher Bond which consists of courses of full bricks where every course is offset half a brick from the course below. Stacked and Flemish are also popular and achieve an alternative look.

8000	1999			
SECTION 1				
STEEDED ST				
RESIDENCE IN				
2000				
market in				
-		_	_	

Stretcher Bond



Stacked Bond



Flemish Bond

Victoria

HOW CAN WE HELP?

We know that building and renovating can be a confusing and stressful experience. We want to ensure your experience is an enjoyable one, so we've provided a range of tools to help you along the journey.



THE PGH™ WEBSITE - YOUR ONE STOP SHOP FOR INFORMATION AND INSPIRATION


The PGH™ website aims to educate, inspire and inform. Learn why bricks are a brilliant building material, get information on brick trends, be inspired by our photo gallery and see our extensive collection.

Visit our website pghbricks.com.au

VISUALISE YOUR DREAM SCHEME WITH **COLOURTOUCH**

Log onto colourtouch.com.au today to

ColourTouch enables you to mix and match PGH™ bricks and pavers with roof tiles and trims to create a conceptual exterior of your dream home. It's a great place to start when visualising what colours and textures work well together. Use our predefined colour schemes or create





SEEING IS BELIEVING AT PGH™ SELECTION CENTRES

When you visit our Selection Centres, one of our Colour Consultants will be able to assist you through your brick selection process. Given your facade is made up of 60%, bricks, 30% roof and 10% gutter, we want to ensure you achieve the look you're after. We even have specially designed selection tools to make the selection of your whole exterior scheme easier.

There is nothing like seeing colours and textures in real life. We have an array of bricks and pavers on display in our centres. When you've decided on your preferred brick, samples are available to show your family and friends.



Need some more technical help?

Simply call 13 15 79 and we can direct you to any number of experts within PGHTM.

Our team have literally hundreds of years of collective brick experience, so no matter the question, we will have someone to assist.

DRY PRESSED

Dry Pressed bricks are for those that appreciate the craftsmanship of traditional bricks. It's the unique way our Dry Pressed bricks are made that makes these premium bricks so special.


Under high compression, dry clay is pressed into individual moulds, which creates a solid brick with sharp, clean edges. Firing in boutique batch kilns enables us to make a wide variety of crisp colours from deep, dark blues to light creams. These bricks can be used to create modern showpieces in residential or commercial properties, or to match existing brickwork.










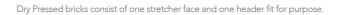








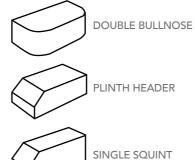






DRY PRESSED SPLITS & SHAPES

SINGLE CANT SINGLE BULLNOSE



We offer Dry Pressed bricks in 50mm splits delivering a very distinguished look, as well as numerous shapes which are popular for multiple projects like archways, fireplaces, window frames and bond patterns.

For Splits and Shapes - minimum order quantities and lead times apply. To view visit our website pghbricks.com.au



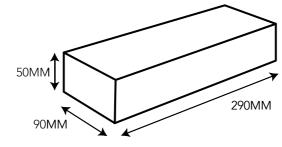


PGH™ Bricks 10 Victoria

PGH™ Bricks 11 Victoria


DRY PRESSED LINEAR


Introducing the new PGH™ Dry Pressed Linear brick range! This modular brick is a longer slimmer brick in a $290 \times 90 \times 50$ mm size. These bricks come in the full range of dry pressed colours and provide a unique look to a building.
























BALMERINO BLEND

Dry Pressed bricks consist of one stretcher face and one header fit for purpose.





SANDSTOCKS


























Our Sandstock bricks honour an important part of our history, the traditional method of brick making. Only a handful of companies still make these 'convict bricks'.

Wet clay is dropped into large sawdust-lined moulds to produce solid bricks with rough and irregular textures and shapes, giving them their beautiful hand-made appearance. Fired in intermittent batch kilns, we can alternate the temperature to produce a variety of colours and tones, reminiscent of old downdraught wood or coal-fired kilns.

PGH™ Sandstock bricks are timeless, and deliver a statement of tradition and authenticity. They are suitable across a variety of building designs, ranging from contemporary prestige homes to those requiring an authentic, colonial period look.



Sandstocks: Balmain

Flashing (dark markings) is a common feature with this collection. The dimensional category for Sandstocks is DW0, which has no size tolerance. This means a Sandstock can vary in size, which is different from a standard category brick size tolerance that falls under DW1 or DW2.



SANDSTOCKS CONT.

PREMIUM COLLECTION



LAWSON BLEND EXP







Flashing (dark markings) is a common feature with this collection. The dimensional category for Sandstocks is DWO, which has no size tolerance. This means a Sandstock can vary in size, which is different from a standard category brick size tolerance that falls under DW1 or DW2. For more details visit pghbricks.com.au

These versatile 50mm bricks can be used on the interior or exterior of a building. A popular choice for American and European inspired designs, the narrow profile creates a distinguished look.

Sandstock shapes are also available for more design options. Minimum order quantities and lead time apply. Visit our website to view more pghbricks.com.au



VAN GOGH EXP



NORTHBRIDGE EXP

CHISHOLM



PGH™ Bricks 16 Victoria




ALTITUDE

A semi-glazed premium range with strong base colours and sharp edges in a stunning range of colours.



Altitude: Apollo





For the best look we recommend ironed mortar joints for this collection.






With a reflective metallic sheen, this range offers a very stylish finish.
















This range has a suite of products to choose from, with a mixture of whites, smokey greys, light browns, dark browns and creams delivering a modern look. They can be colour matched with bricks from the Smooth range to achieve tone and textural variation.

PREMIUM COLLECTION

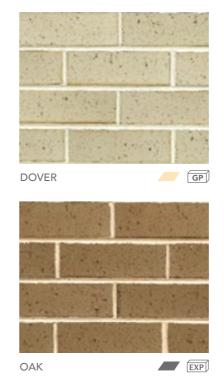
SMOOTH

With clean lines, a smooth finish and unique contemporary colours, these bricks (formerly Escura Smooth) deliver a modern, premium finish. They can be coloured matched with bricks from the Velour range to achieve tone and textural variation.














PGH™ Bricks 22 Victoria

DARK RYE

NUVO

Stunning premium bricks in a choice of rich dark burgundy or black.






CONNOISSEUR

Choose from dark charcoaled liquorice or deep aubergine - perfect for premium designs.







ASPIRE®

A very contemporary colour choice with a unique lightly sanded surface.







ELAN®

ESTATE®

older areas of Melbourne.

Elan offers a full suite of elegant, formal bricks. From creams to dark brown greys, this range with its subtle textures is the perfect upgrade for a new home or commercial project.









The Estate range offers a truly Victorian look and feel to any home. With a uniquely 'aged' look, these bricks can be used on both inner city colonial renovations and modern Victorian homes. An ideal choice for redevelopments around





*Also available in 50mm splits. These are made to order.

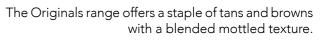


ROUGE





ORIGINALS







COBBLESTONE

EXP

HARVEST GOLD

EXP





BLUESTONE

CASTILLO



GRAMPIAN BLUE

EXP



CANYON

EXP



HORIZON®

This range is a popular choice with classic colours and a variety of styles - there is sure be a brick to suit.




























VIBRANT

ACADEMY

This range offers a bold colour palette of glazed bricks with striking reds, yellows, greens and much more. These bricks have an excess of personality, and can be used both indoors and outdoors. When used indoors these bricks can be laid on a thin mortar bed to achieve the look of tiles with the benefits of brick.

They make an impressive statement and are perfect for high-end architectural projects and feature walls, or even kitchen splash backs.

Also available in linear, 50mm splits and shapes.

The Academy range offers a strong dark palette of glazed bricks with dark blues and true blacks. These bricks have the unique timeless feel of tiles, and can be used both indoors and outdoors.

Also available in linear, 50mm splits and shapes.




































URBAN METAL

These bricks are truly unique in Australia. They offer a cutting edge metallic tone and reflection.

Also available in linear, 50mm splits and shapes.














Glazed bricks are glazed on one stretcher face only. Single and double headers are available separately and need to be specified per project. Glazed shapes are available for more design possibilities. To view, visit our website pghbricks.com.au. Minimum order quantities and lead times may apply. It is recommended that round-ironed mortar joints be used when laying glazed bricks to protect the brick edges. Splits are made to order. We recommend hand cleaning for this range.

SEASCAPE

With soft and cool tones of blue, grey, white and brown, this range offers a unique colour palette.

Also available in linear, 50mm splits and shapes.



EXP SEA SALT



PUMICE EXP





DUSK







Cultured Stone® by Boral®

Cultured Stone cladding comes in a wide variety of shapes, colours, sizes and textures to satisfy the most exacting tastes. Each texture is cast in the mould of a natural stone, and meticulously hand coloured to give it a visual authenticity that can't be matched. Whether a project is interior or exterior, commercial or residential, there's a Cultured Stone cladding solution perfect for the job.



COUNTRY LEDGESTONE

The extensive palette of installer-friendly Country Ledgestone stone cladding differentiates one ledgestone from anothe It also provides a more subtle blend of colour. For a bolder, more random look, pair with Dressed Fieldstone stone cladding in matching or complementary colours. Shown: Wolf Creek Country Ledgestone



DRESSED FIELDSTONE

The rugged look of Dressed Fieldstone stone cladding complements any natural environment. Its rich texture and range of colour enhance a multitude of architectural

Shown: Aspen Dressed Fieldstone



PROFIT™ ALPINE LEDGESTONE

Pro-Fit™ Alpine Ledgestone stone cladding provides a rustic outdoor look that's easy to install. This precise, rugged ledgestone texture provides colour and shadow creation for a variety of design opportunities. Shown: Black Mountain Pro-Fit™ Alpine Ledgestone



SOUTHERN LEDGESTONE

Southern Ledgestone stone cladding offers a rugged and informal appeal with its rough texture and deliberate irregularity. Tight-fitted or mortared, Southern Ledgestone can be used to achieve a number of unique looks.

Shown: Aspen Southern Ledgestone



PROFIT™ LEDGESTONE

Pro-Fit™ Ledgestone stone cladding is a practical way to achieve a custom look. Small-scale, low-relief stone claddings are meticulously bundled together to form modular components of equal heights. The component pieces feature a patented interlocking mortar groove for a secure adhesion without grouted joints. Shown: Shale Pro-Fit™ Ledgestone



COBBLEFIELD™

The distinctive look of Cobblefield™ stone cladding is at home in residential

Shown: Texas Cream Cobblefield



CORAL STONE

The delicate fossil patterns and unique surface characteristics of Coral Stone cladding complement contemporary architecture and design beautifully. It can be installed as a random ashlar or in a repeating pattern

Shown: Fossil Reef Coral Stone

Many other products and colours are available. To request a copy of the Cultured Stone brochure or a copy of the Technical Information Guide for installation guidelines, please call 13 15 79 or download one at pghbricks.com.au

50 year limited warranty. Please refer to the full warranty available at the time of supply.

PRODUCT MATRIX

DRY PRESSED Howkenbury Browne	DANCE	DDODLICT NAME	COLOUR	BASIX RATING	EXPOSIBE CRADE	DACE
Hawkeebury Bronze	RANGE	PRODUCT NAME	COLOUR	Į.	EXPOSURE GRADE	
Livergrand Gold McCarele Med	DRY PRESSED				ļ	
McCarrier Red McCarrier Mix					÷	
Macartur Mis De genny Strom De genny De genn				<u>.</u>		
Belgemy Brown					·	
Glidwood Bland				9	<u> </u>	
Moveray Blue Megalong Willey Grey 10 10 10 10 10 10 10 1				•	÷	
Megalong Willey Grey				0	}	
Balmerino Blend				•	<u> </u>	
DIY PRESSED Gledwood Blend					÷	
SPUTS & SHAPES Mowbring Bluer						10
DRY PRESSED Howeston Cream				0	÷	11
Livingston Gold	SPLITS & SHAPES	Mowbray Blue			EXP	11
Livingston Gold		Wolverton Cream			<u> </u>	13
Macarthur Mix	LINEAR	Hawkesbury Bronze			÷	13
Macarthur Mix		Livingston Gold		<u>.</u>	<u> </u>	13
Belgenry Brown					<u> </u>	13
Glickwood Blend				0	÷	
Mowbray Blue		Belgenny Brown			·	13
Megalong Valley Grey				0	}	13
Balmerino Blend		Mowbray Blue			÷	13
Van Gogh		Megalong Valley Grey			÷	13
Balmoral		Balmerino Blend		0	EXP	13
Balmain	SANDSTOCKS	Van Gogh		÷	EXP	15
Cadman		Balmoral			EXP	15
Jackson		Balmain			EXP	15
Northbridge		Cadman			EXP	15
Castlemaine		Jackson			EXP	15
Mitchell Bland This blend comprises 50% Cadman / 50% Endeavour		Northbridge		·	EXP	15
This blend comprises 50% Cadman / 50% Endeavour Homestead Blend This blend comprises 33% Cadman / 33% Blackett / 33% Endeavour Chisholm Exp 15 Endeavour Blackett Lawson Blend This blend comprises 75% Cadman / 25% Blackett Greenway Wiseman Blackburn SANDSTOCKS SPLITS Chisholm Chisholm		Castlemaine		0	EXP	15
This blend comprises 33% Cadman / 33% Blackett / 33% Endeavour EXP 15				0	EXP	15
Endeavour					<u> </u>	15
Blackett		Chisholm		<u> </u>	EXP	15
Lawson Blend This blend comprises 75% Cadman / 25% Blackett		Endeavour		<u>.</u>	÷	15
This blend comprises 75% Cadman / 25% Blackett		Blackett		0	EXP	15
Wiseman				0		16
Blackburn EXP 16			_ <u>_</u>	•	÷	
SANDSTOCKS SPLITS				•	<u> </u>	
SPLITS Chisholm Image: Chishold of the point of the						
Northbridge				<u> </u>		<u>÷</u>
Mattitude Greenway	SPLITS				÷	<u>.</u>
ALTITUDE				<u> </u>	<u>*</u>	.
Everest		-				
METALLIC Nickel Flash MEXP 21	ALTITUDE		·· · ······	<u> </u>	<u> </u>	
METALLIC Nickel Flash Image: Control of the policy of the				•	b	
Platinum			+			
Blue Steel Flash	METALLIC		····	···		
Pewter Image: Control of the control of t				<u> </u>	÷	
Raven Image: Control of the control of th				•	•	
SMOOTH Taupe Grey Image: Company of the		Pewter			•	-
Flame Red EXP 22						
	SMOOTH	Taupe Grey				-
Choc Fudge EXP 22						
		Choc Fudge		•	EXP	22

RANGE	PRODUCT NAME		COLOUR	BASIX RATING	EXPOSURE GRADE	PAG
	Dover				GP	23
VELOUR	Taupe Grey			0	+=	23
					GP	
	Malt			0	EXP	23
	Oak			0	EXP	23
	Choc Fudge			0	EXP	23
	Dark Rye				EXP	23
IUVO	Black Ash			0	EXP	24
1010	Domino			0	EXP	24
CONNICIECTUR	Liquorice				EXP	24
CONNOISSEUR	Aubergine				·····	24
					GP	
ASPIRE®	Mist			0	GP	25
	Storm			0	GP	25
	Mangrove			•	GP	25
ELAN®	La Mesa			•	EXP	26
	Grey Nuance			0	EXP	26
	Glenfern			0	EXP	26
	Rouge			Ŏ	EXP	26
	Barwon				EXP	26
					· • ······	
	Labassa			0	EXP	26
	Cleveland			0	EXP	26
STATE [®]	Hartlands			0	EXP	27
	Eaglemont			0	EXP	27
ORIGINALS	Cobblestone			0	EXP	29
	Harvest Gold			0	EXP	29
	Bluestone			Ŏ	EXP	29
	Castillo				· • · · · · · · · · · · · · · · · · · · ·	29
					EXP	
	Grampian Blue				EXP	29
	Canyon			•	EXP	29
HORIZON®	Tanami			•	EXP	30
	Windorah			•	EXP	30
	Heathwood			0	EXP	30
	Brown Terrain			0	EXP	30
	Brushwood			Ŏ	EXP	30
				Ŏ	-	30
	Kurrajong			·	EXP	
	Merbau			0	EXP	30
	Mocha			0	EXP	30
	Gypsy Rose			•	EXP	30
	Jarrah			0	EXP	30
/IBRANT	Fizz			0	EXP	34
Linear, Standard	Tango			Ŏ	EXP	34
Splits)	Paris		······	0	EXP	34
	Cosmic			0	EXP	34
	Watermelon			<u> </u>	EXP	34
	Wasabi			0	EXP	34
	Rhapsody				EXP	34
CADEMY	Quantum			•	EXP	35
Linear, Standard	Alumni				EXP	35
Splits)	Oscar				EXP	35
	Nobel				EXP	35
					·· · ······	
	Julliard				EXP	35
RBAN METALS	Copper Lustre				EXP	36
inear, Standard	Bronze Sheen			•	EXP	36
Splits)	Silver Spark				EXP	36
	Zinc Shimmer			•	EXP	36
EASCAPE					EXP	37
Linear, Standard	Pumice			•	EXP	37
k Splits)						
7/	Lagoon			0	EXP	37
	Dusk			•	EXP	37
PRODUCT MATRIX LEGEND	CREAMS TANS REDS BROWNS GREYS BLENDS	BASIX RATING	MEDIUM	DARK	EXP EXPOSURE GR	





BRICK TIPS & FACTS

Natural Variation

PGH™ bricks are made from natural clays, fired at extreme temperatures creating products of enduring colour and character. The natural variation in both clay and firing process means textures, composition, size and colour including the appearance of flashing, will vary from batch to batch. Often the character created by this variability is the very reason bricks are desirable.

Blending and Cleaning

BLENDING

It is essential that all bricks be carefully blended from at least three or four different packs/pallets at the time of laying to provide a consistent colour and texture. Your bricklayer is responsible for ensuring an even colour distribution.

BRICK CLEANING

Brick cleaning is a specialist trade and should only be undertaken by an accredited brick cleaner. The chemicals and high water pressures used can easily damage the product, if not done correctly. Different brick textures and colours often have different cleaning considerations. Dry brushing the bricks periodically to remove residual mortar is an effective way to reduce the amount of effort required to clean bricks. Bricks should be cleaned within 2 to 14 days of laying.

BRICK CLEANING GUIDES ARE AVAILABLE:

pghbricks.com.au thinkbrick.com.au

Alternatively, please contact PGH™ on 13 15 79 or Think Brick Technical Hotline on 1300 667 617.

Brick Durability

Disclaimer: Clay bricks are made from naturally occurring minerals. Variations in colour, texture, and size are natural characteristics of clay products and production variations can occur from batch to batch. Colours shown are indicative only and should not be used for final selection. Products ordered should be chosen from actual samples current at

the time of order and are subject to availability. Whilst every effort is made to provide samples, brochures and displays consistent with products delivered to site, they should

be viewed as a guide only. Customers should ensure that all delivered products are acceptable, and any concerns about products are notified to PGH Bricks & PaversTM prior to $laying. \ PGH^{TM} \ bricks \ (excluding our \ Glazed \ collection; \ Vibrant, \ Academy, \ Urban \ and \ Seascape) \ consist of one stretcher face and one header fit for purpose. \ All \ warranty \ claims$ against product must be made prior to the product being laid. Efflorescence may sometimes appear on bricks. It's a white, salty powder usually from salts in cement and mortar.

Fortunately, the powder is completely harmless and will usually weather away with time. You can brush it off, although it may return if the salt source is still active. WARNING:

Bricks contain crystalline silica. Cutting or grinding these products creates dust, which may be hazardous and should not be inhaled. Please ensure that when cutting or grinding,

Cultured Stone Disclaimer: Shade variations can occur from batch to batch. Colours shown are indicative only and should not be used for final selection. © Copyright Boral

Masonry Limited – all rights reserved 2016. Boral, the Boral logo, boral com.au, Build something great, are trademarks or registered trademarks of Boral Limited or Boral Masonry

Warranty: The brick colours shown in this brochure are an indication only and may be different from the actual product. It is a good idea to confirm the availability and view the

latest batch colours at one of our Selection Centres before making your decision, and always check the delivered packs as soon as possible. All warranty claims must be made

Transport & Delivery: To ensure the safe and timely arrival of your bricks, there are a number of considerations that must be made. Bricks may have been transported several

times prior to them arriving on site. During this handling, chipping may occur. This will not affect the performance of the brick. If there is an issue, please contact PGH Bricks &

Terms of Sale: PGH Bricks & Pavers™ is unable to accept liability for costs incurred as a result of failure or delay in delivery of the product. For a complete copy of our Terms of

Limited in Australia, other countries or both. Cultured Stone® is a trademark or registered trademark of Boral Stone Products LLC.

PaversTM to organise a site meeting prior to laying. For specific details, please contact our Customer Service Centre on 13 15 79.

SALT ATTACK RESISTANCE

Bricks are commonly classified into two categories for Salt Attack Resistance:

- 1. Exposure Grade (EXP) the product is suitable for a severe marine or saline environment. Exposure Grade bricks are less susceptible to salt attack. A severe marine environment is defined as: up to 1km from a surf coast or up to 100m from a non-surf coast.
- 2. General Purpose (GP) the product is suitable for general environmental conditions. These bricks should not be directly exposed to saline environments. For more information visit www.thinkbrick.com.au

SOLAR ABSORPTANCE RATING (BASIX RATING)

When designing energy efficient buildings, the architects and consulting engineers need to be able to calculate the heat loss or gain of materials used to construct the buildings. This is why building materials are categorised into 3 categories: Light (L), Medium (M) and Dark (D). Light coloured being a low solar absorptance and Dark coloured being a higher solar absorptance.



CONTACTS

pghbricks.com.au // 13 15 79

PGH™ SELECTION CENTRES

Selecting PGH™ bricks has never been easier. At our large network of Selection Centres we offer many services such as colour scheming, product selection and technical advice. Make an appointment today.

PGH™ BRICKS GEELONG **SELECTION CENTRE** 68 Pakington St

Geelong 3218 13 15 79

PGH™ BRICKS SCORESBY **SELECTION CENTRE**

○ PGH™ BRICKS THOMASTOWN SELECTION CENTRE 2 Trawalla Ave Thomastown 3074

191 George St Wantirna South 3152

If you are unable to visit one of our Selection Centres, visit our website to find a

13 15 79

STAY IN TOUCH Subscribe at pghbricks.com.au @pghbricks PGH Bricks & Pavers

Victoria

Sale, please contact a PGH™ Selection Centre for terms and conditions. distributor near you, pghbricks.com.au or call us for details on 13 15 79

PGH™ Bricks 42 Victoria PGH™ Bricks 43



