

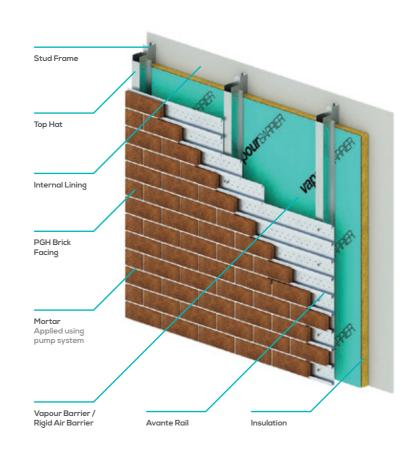


# What is the Avante system?

With Avante, you can bring the authentic beauty of brick to virtually any design and construction scenario.

Avante from PGH Bricks & Pavers is a truly versatile ventilated rainscreen facade system. It has been designed to allow architects and designers the opportunity to use brick in situations that have traditionally been challenging.

This lightweight walling system is ideal in tight situations where a brick finish is desired to work in conjunction with traditional brickwork. It's perfect for both new construction and re-cladding projects across many project types. Avante is highly cost-effective and can be used internally and externally, allowing you to easily transcend the common boundaries of space, weight, wall thickness and site mess.



# Key benefits of Avante.

#### Bring the beauty of brick to any space.

- Easily bring the look of brick to challenging construction scenarios.
- Perfect for commercial, retail or hospitality spaces.
- Lightweight approximately 55kg/m2, compared to approximately 200kg/m2 for traditional brick.
- Can be used with a wide range of substructures including concrete, timber frame, structural steel and masonry.
- · Ideal for both new construction and re-cladding projects.
- Versatile system that's safe, secure and simple to install.
- Create stunning internal spaces without weight or wall cavity limitations.
- Seamless integration with traditional masonry.
- Lower material handling requirements and reduced mess onsite.
- Certified as being compliant to the requirements of the NCC for structural stability, weatherproofing and noncombustibility.



2

# Discover the Avante Core Range.

#### A new way forward for brick design.

The Avante lightweight walling system brings your design vision to life, with the Avante Core Range of colours featuring a beautiful selection of brick tones to suit any design. Bricks are known for their rich, consistent and durable colour, making them the perfect choice for designing projects that really stand out.



#### **Alfresco**



Chocolatto



**Espresso** Alfresco



Truffle Alfresco



**Urban Blue** Alfresco



Vino

#### **Altitude**



**Apollo** Altitude



**Matterhorn** Altitude



Olympus Altitude



Altitude

#### **Botanicals**



Elderberry



**Juniper** Botanicals



**Sage** Botanicals



Sandalwood

# Common



Paint Grade Common Common

# Contour



**Archipelago** Contour



**Plateau** Contour

# **Crafted Sandstocks**



Kingston Crafted Sandstocks



Portland Crafted Sandstocks



Redcliffe Crafted Sandstocks



Windsor Crafted Sandstocks

# **Dry Pressed Architectural**



**Bennelong Blue**Dry Pressed Architectural



Macquarie Blend Dry Pressed Architectural



Monash Grey Dry Pressed Architectural



Bradfield Bronze
Dry Pressed Archite



Mawson White Dry Pressed Architectural



**Silver Shadow** Dry Pressed Architectural



Dry Pressed Architectural



McKinlay Brown Dry Pressed Architectural



**Tinto Cream** Dry Pressed Architectural

#### Connoisseur



Caffe Latte



Panna Cotta Connoisseur



Granita



Porcini Connoisseur



**Liquorice** Connoisseur



**Oyster** Connoisseur

### **Elements**



Fossil Flements



Elements



Graphite Flements



Rubelite Elements

# Highlands



Blackheath Highlands



**Leura** Highlands

4

# Metallic



Blue Steel Flash



**Mercury** Metallic











**Ceniza** Morada



**Nero Gloss** Morada



**Gris** Morada



**Nero Satin** Morada



# Nightfall








**Wolf** Nightfall

# **Opaline**



Origin



**Olde Red** Origin

**Grampian Blue** Origin

# Revive



Red Texture Revive

# **Simply Hamptons**



Breeze Simply Hamptons



Fresh White Simply Hamptons



Sculpted Grey Simply Hamptons

# **Smooth**



Adelaide Red Smooth













**Cream** Smooth

**Terracotta** Smooth

# **Townhouse**







**Hampshire** Townhouse







**Surrey** Townhouse

# Velour



**Pearl Grey** Velour





**Cream** Velour

**Terracotta** Velour






**Volcanic** Velour

# Discover the Avante Supplementary Range.

Bring a limitless palette to limitless locations.

Can't find the brick you want in the Core Range? While we recommend the Core Range, the InBrick Supplementary Range brings more colours, textures and sizes to your project.



# **Aspect**



#### Character





**Putty** Character





Red Rock Character



**Jarrah** Character



### Desert



Gibson Desert





# **Distinctly Melbourne**





**Hartland**Distinctly Melbourne

# Elan





**Grey Nuance** Elan



**La Mesa** Elan



# **Essentials**





Gypsy Rose Essentials







# **Foundations**





**Silica** Foundations





**Stone** Foundations

# **Coastal Hamptons**



**Beach** Coastal Hamptons



**Gull Grey** Coastal Hamptons




Washed White Coastal Hamptons



**Driftwood Grey** Coastal Hamptons



Montauk Coastal Hamptons



Dark & Stormy

**Thunder** Dark & Stormy

Monsoon Dark & Stormy

Whirlwind Dark & Stormy

Kurrajong Character

#### **Hinterlands**



**St George** Hinterlands



Thredbo Hinterlands

#### **Avante Supplementary Range (continued)**

#### Horizon





Rockhampton



Mitchell

#### Lunar







#### **Manhattan**





. Manhattan





Tribeca Manhattan

#### Morada



Ares Linear



Gris Linear

Metallic



Blanco Linear




Nero Linear


Pebble Creek



Cacao Linear



**Ceniza Linear** Morada



### **Naturals**





Frost Naturals



Moon Dust

#### **Pure Linens**



Flannel Grey



Whispering White Pure Linens

10

# **Pure Velvets**



Crickled White



Warmed Stone Pure Velvets



Crushed Grey

#### **Smooth**



Black & Tan Smooth



#### **Urban Essence**



**Arcade** Urban Essence



**Domino** Urban Essence





Melbourne Blue



Vault Grey Urban Essence

# Zen By Nature



**Agave** Zen By Nature



**Salt** Zen By Nature



**Ginseng** Zen By Nature

# The new way forward in lightweight walling systems.

system that allows you to easily bring the beauty of brick to complex construction situations. It's perfect for multi-residential and commercial projects, and can be used in both new builds and in re-cladding.

#### Step 1

- Rows of profiled steel the backing structure with vertical support at maximum 600mm
- Sections are designed to interlock vertically.



#### Step 2

- · Avante brick facings are clipped into place.
- sizes, 76mm & 50mm high options.
- Clipping process ensures consistent horizontal
- Vertical joint spacing can be adjusted to suit design requirements.




#### Step 3

- Mortar applied using a pump system.
- are ironed or flushed.



**Click here** to discover today how Avante can help you bring the stunning beauty and design flexibility of brick to projects you never thought possible.







PGH Bricks & Pavers is part of CSR Limited, the name behind some of Australia and New Zealand's most trusted building industry brands, including Gyprock™ plasterboard, Bradford™ insulation and Monier™ roof tiles.

For more information contact pghbricks.com.au/avante avante@pghbricks.com.au

1300 313 382

© Copyright PGH Bricks & Pavers Pty Limited – all rights reserved 2021. PGH™, PGH Bricks & Pavers™ are registered trademarks of PGH Bricks & Pavers Pty Limited in Australia, other countries or both. Colours shown are indicative only and should not be used for final selection. Products ordered should be chosen from actual samples current at the time of order and are subject to availability. Whilst every effort is made to provide samples, brochures and displays consistent with products delivered to site, they should be viewed as a guide only.

